


EMERGENCY SWITCHER



FEATURES

AUTO FIRE SENSOR

The fire sensor connector is provided connect easily to the terminal and connector.

- SPEAKER SWITCHING ON EMERGENCY You can control the speaker relay on the emergency operating mode by using the provided speaker switch.
- FIRE AND SPEAKER SWITCHING INDICATOR You can discern the floor easily where take fire and confirm the speaker relay control by watching the indicators.

EXTENSION FUNCTION

You can connect easily to the next model (ES-9116 model by our company) by the connector when extend over sixteen layer.

UNDERGROUND BROADCASTING

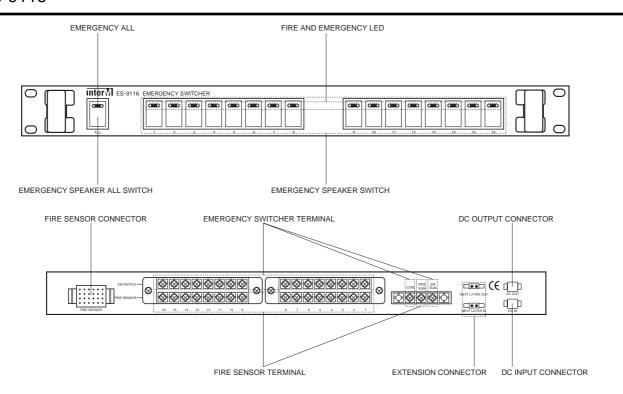
This is designed to compose easily the linkage layer among each layer of fire-alarm form the first layer to sixth layer.

* This model should be used with concerning equipment (matrix-our model PX-9116, relay group-our model RG-9116, emergency panel-our model EP-9216)

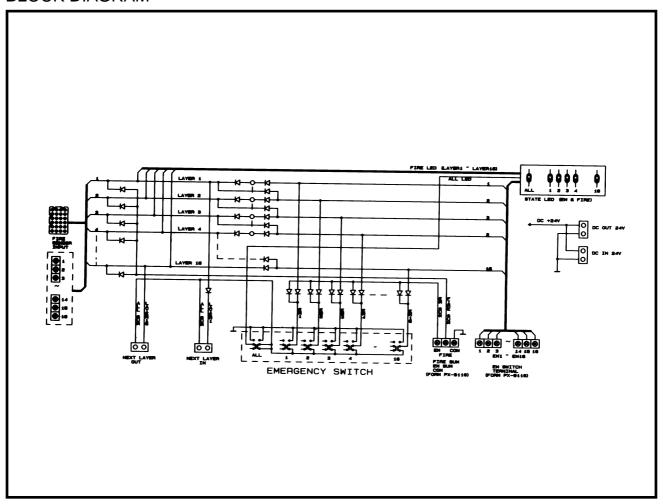
SPECIFICATIONS

×	ELECTRICAL	*0dB=0.775Vrms
	· Fire Sensor	16 Line
	· EM Speaker Relay Control	16 Line
	Indicator	Fire & EM 16
		All Mode 1
×	GENERAL	
	· Power Source	DC 24V
	· Weight	3.2kg

· Dimensions482(W) ×44(H) ×280(D)mm



BLOCK DIAGRAM



interM

OFFICE: 653-5 BANGHAK-DONG, DOBONG-KU, SEOUL, KOREA TEL: 82-2-2289-8140~8, FAX: 82-2-2289-8149